0 5/8" Flat Head Tapered Screws to attach back splash. Plumbing Center Line is located 36" from the right or left side of cabinet & 18" up from the floor. 1 1/4" Black Wood Screws Will accommodate most side-wash styled attach mirror supports shampoo bowls ... recommend traditional Marble Products #100 cultured marble bowl to back of cabinet **Quantity** -Installation Notes: **Finish Schedule Collins Manufacturing**

1. All hardware needed for assembly is included.

Face Color -

Top Color -

Toe Color -

Pulls -

Interior -

Other (Specify) -

- 2. Large items are preassembled at the factory to ensure proper alignment. Items are then disassembled into managable sections for shipping purposes and ease of reassembly.
- 3. Shipping cleats need to be removed before installation. These cleats are installed to prevent damage.



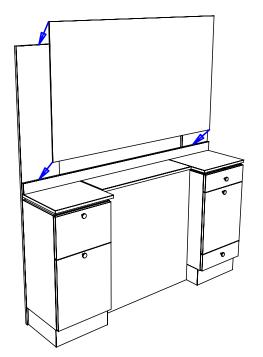
| Sheet #: **4**

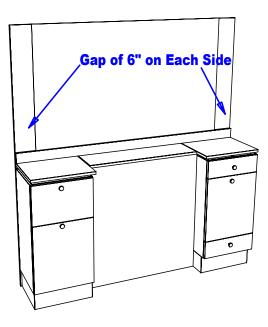
Title:

Size

Date: 12/17/03

Mirrors are provided with mirror clips and wood screws. Attach one mirror clip at each corner approximately 2" in from the vertical edge.

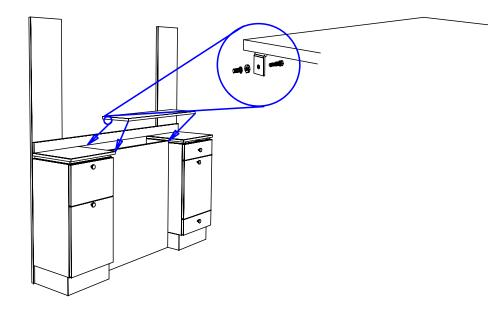




Quantity -

Finish Schedule	General Notes:	<i>c</i> 0		Collins Manufacturing 809 E 20th Street		
Face Color -	1. All counter tops are to be made removable wherever possible.			Cookeville TN 38501		
Top Color - Toe Color -	2. Items must be broken into managable sections For Shipping. Mark For Ease Of Reassembly.	Title: QSE	Title: QSEp Barber Wet Booth Unit			
Pulls - Interior -	3. Install Shipping Cleats Wherever Possible To Prevent Shipping Damage.	Size:	* 425-72	Drawn By:		
Other (Specify) -	4. Purchased items Must Be Trial Fit Before Shipping.	Date: 12/1	Date: 12/17/03 Sheet #: 5			

Lift lid should be attached to the cabinet by inserting the shoulder bolt through the metal bracket, plastic spacer, and then into the threaded insert in the cabinet side.



Quantity -

Finish Schedule	General Notes:		col		llins Manufacturing 9 E 20th Street		
Face Color -	1. All counter tops are to be made removable wherever possible.		LOI	okeville TN 38501			
Top Color -	2. Items must be broken into managable sections						
Toe Color -	For Shipping. Mark For Ease Of Reassembly.		QSEp Barber Wet Booth Unit				
Pulls -	3. Install Shipping Cleats Wherever Possible To		Size:	# 425-72	Drawn By:		
Interior -	Prevent Shipping Damage.	-					
Other (Specify) -	4. Purchased items Must Be Trial Fit Before Shipping.		Date: 12/17/03				